

Corus[™] 15M

Double-sided Imaging. Maximum Performance.

Corus 15M is a fully automated direct imaging solution that replaces a complete DI line. Designed for high-density interconnect (HDI) and Advanced Multi-Layer Board (MLB) mass production, this integrated solution enables fine lines and outstanding accuracy.

Corus leverages new and field-proven technologies for exceptionally high capacity and yield. This smart solution is compact, closed and clean, guaranteeing cutting-edge performance and eco-friendly manufacturing.





Benefits

Fully Integrated Inline Solution

- Fully automated, double-sided imaging solution that replaces a complete DI line
- Unique optics and an ultra-powerful, multi-wave laser system for high speed imaging
- Innovative panel handling and cleanliness mechanisms

Outstanding Resolution and Accuracy

- Fine, highly uniform line structure
- Exceptional positioning accuracy enabled by high precision design and advanced scaling algorithms
- High depth-of-focus (DOF) for best line quality on varying surface topographies

Smart Operation

- Intelligent job queue management to streamline workflow processes
- Industry 4.0 support: advanced traceability and process optimization
- Highly intuitive, user-friendly GUI

Reduced TCO

- High throughput achieved using large scan optics, on-the-fly target recognition and efficient automation
- Small footprint for maximum capacity per square meter, occupying less clean room
- Highly efficient power consumption

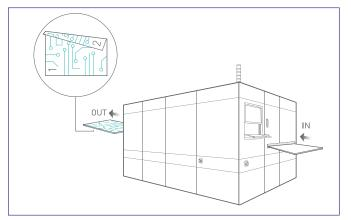






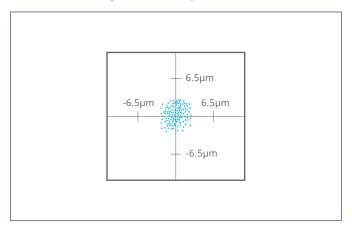


Fully Automated, Double-Sided DI



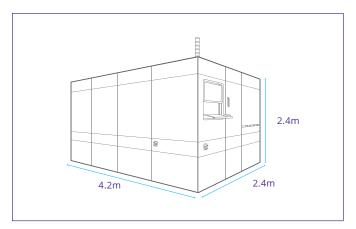
Fully automated, double-sided DI solution to maximize capacity and yield for high-volume production.

Outstanding Accuracy



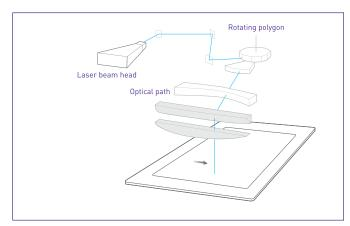
Registration accuracy as fine as $\pm 6.5 \mu m$ for advanced applications.

All-in-one, Compact Design



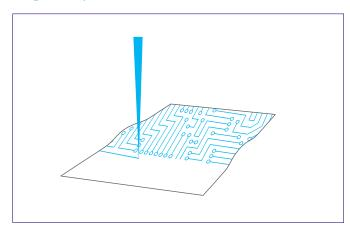
Fully integrated solution in a closed, compact box for maximum cleanliness and efficiency.

Superior Line Quality



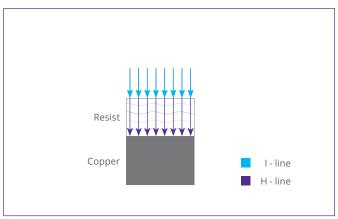
Fine line structure in a single scan enabled by KLA's field-proven LSO $^{\rm TM}$ technology.

High Depth-of-Focus (DOF)



High depth-of-focus (DOF) for best line precision and uniformity on varying surface topographies.

Maximum Resist Flexibility



Compatible with a wide range of resists and processes, driven by KLA's field-proven MultiWave Laser™ technology.



Specifications

Corus 15M

Minimum Line Width*	10µm
Minimum Pitch*	25µm
Edge Roughness, 3σ	±1.25µm
Registration Accuracy (FTG), 3σ**	±6.5μm
Registration Accuracy (FTB), 3σ**	13µm
Maximum Substrate Size	660mm x 660mm (26" x 26")/XL version - 26" x 28" (option)
Maximum Exposure Size	635mm x 660mm (25" x 26") /XL version - 25" x 28" (option)
Dimensions (l) x (w) x (h)	4.2m x 2.4m x 2.4m

^{*} Dependent on resist type and processes

Corus is a laser class 1 product according to IEC 60825-1:2014 / IEC 60825-1:2014+A11:2022.

KLA SERVICES

From tool installation and system optimization to productivity enhancements and global supply chain management, KLA Services is a trusted partner to customers around the world — delivering an unrivaled experience focused on maximizing tool performance and availability.

KLA Corporation www.kla.com

Rev 8.0_09-03-2024

^{**} Accuracy is based on 4 target registration